

# A-G Gatekeepers: Executive Summary



12-14-2022

1

#### A-G Requirements

#### **LBUSD Graduation Requirements**



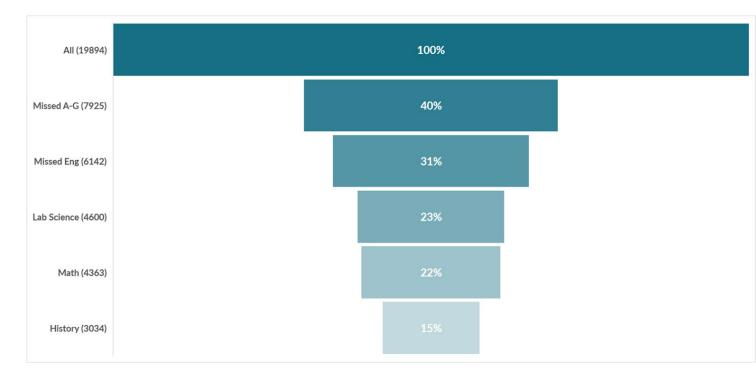


Embracing Excellence & Equity<sup>2</sup>

#### A-G Missed Areas

Approximately **40%** of graduates during the 2018-2021 school years failed to meet at least 1 of the A -G requirement areas.

Nearly **1/3rd** of all graduates missed the English portion of the A-G requirement.

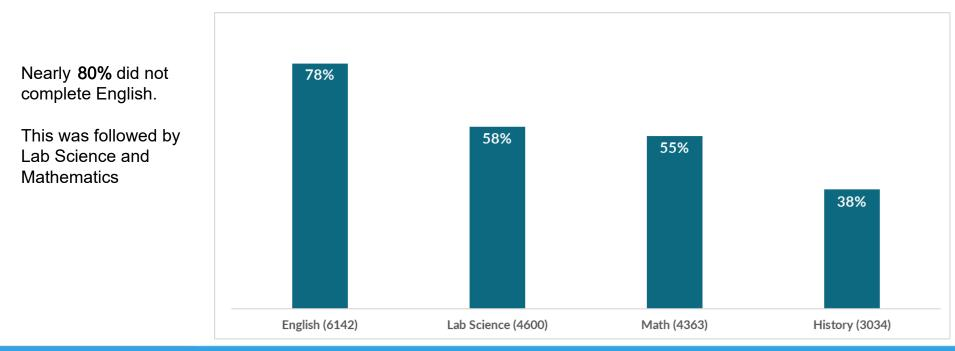




Embracing Excellence & Equity<sup>3</sup>

#### Percentage of Students Missing A -G Areas

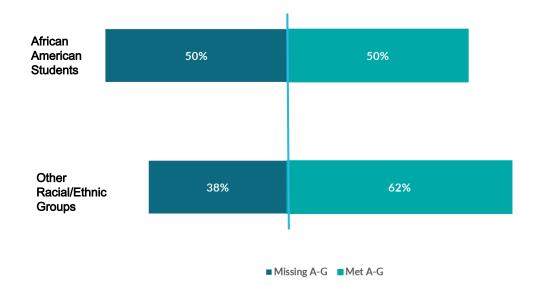
Focusing specifically on the population of students who were unsuccessful in completing at least one A -G area:



Embracing Excellence & Equity <sup>4</sup>



### Unfulfilled A -G Requirements: Centering Black Students



Approximately **50%** of all African American Students are missing at least 1 Area of A-G.

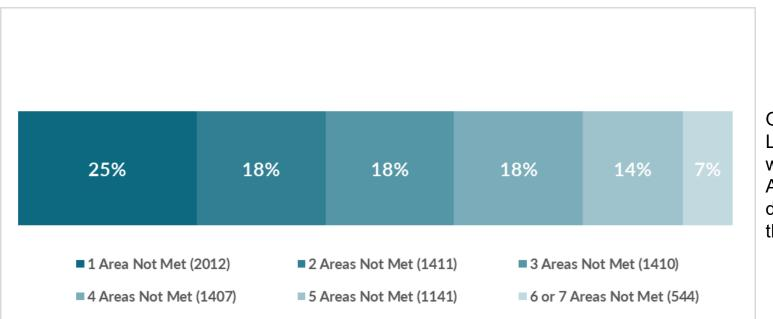
In contrast, this figure is **38%** for students from other racial/ethnic groups

Embracing Excellence & Equity

While African American Students comprise **13%**of student enrollment in LBUSD for this time period, they represent approximately **17%**of students missing A-G status



#### A-G Requirements: Number of Areas Not Met

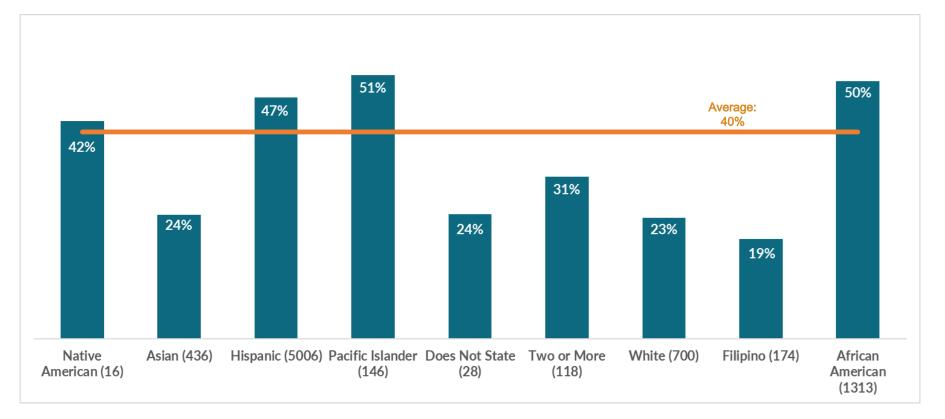


Over **50%** of LBUSD students who failed to meet A-G requirements did so for more than 2 areas



Embracing Excellence & Equity 6

# Students Missing A -G Requirements: Ethnic Breakdown

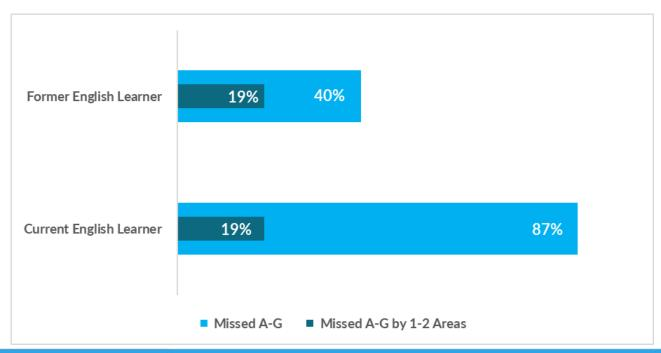




Embracing Excellence & Equity 7

# **English Learners**

Students who were classified as **Current English Learners** failed to meet A -G requirements at a significantly greater rate than other students. In contrast to this, the rate at which **Former EL** students missed A-G requirements was observed to be similar to the district average.

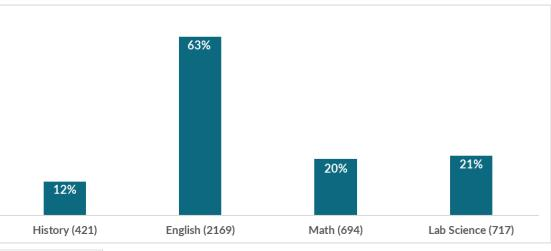


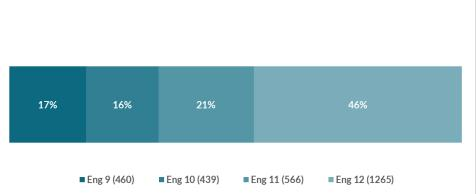




## Missed English Sub Area

Analysis was conducted on students who failed to meet 1-2 A-G areas. The results of this initial analysis show that **63%** of students who fail to meet A-G do so for **English** 





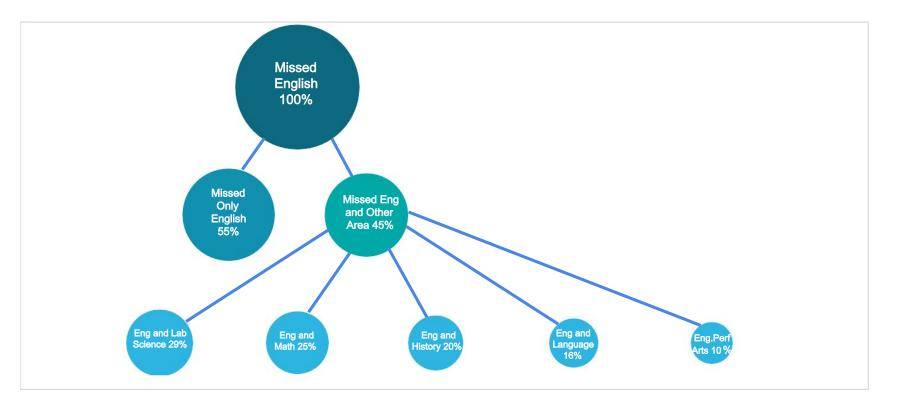
Further exploration was conducted as to the courses which acted as the most significant barrier to the English portion of A -G.

Results show that nearly half of these students who missed the English portion did so for **English 12** 

RESEARCH & School Improvement

Embracing Excellence & Equity

### Students Missing English A -G



Embracing Excellence & Equity<sup>10</sup>

### Questions

